





Solutions for the better door!





The brilliant idea

In 1950 the extrusion method was applied to wood-based materials for the first time – **Tubular Board** was born. Until today Sauerland developed a wide range of products and applications – always focussed on this genious principle.



Arches are a fundamental idea in architecture.



Saverland Tubular Board is based on arches.


Weight reduction









Impact resistance





Modern doors have to resist a great deal of stress. They are moved and handled every day.

Sauerland Tubular Board guarantees their integrity for decades.






Thickness precision






Modern doors must have a perfect surface. Finishes such as lacquer or high pressure laminate are very sensitive. **Sauerland Tubular Board** maintains top precision during its long lifetime.



No distortion





Modern doors should remain straight for a number of reasons: The joints work perfectly, neither noise nor cold can pass. With **Sauerland Tubular Board** inside, the door closes properly.











Sauerländer Spanplatten
GmbH & Co. KG
Zur Schefferei
59821 Arnsberg
Germany
Phone +49 2931 876-120
export@sauerland-spanplatte.de

